PIMCO°



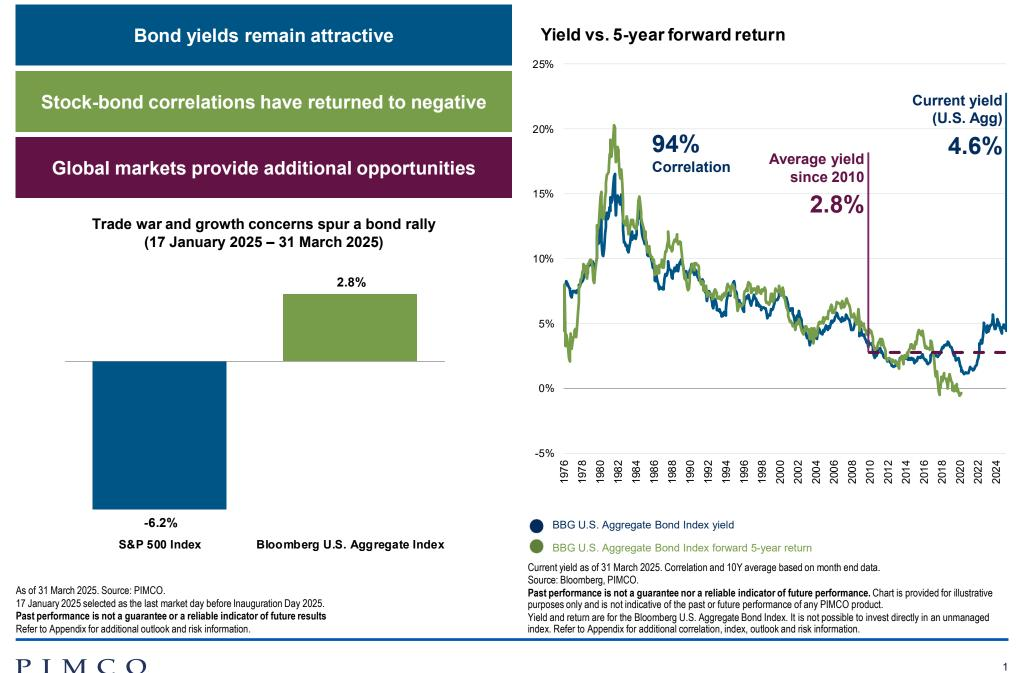
Seeking Stability

April 2025

IMPORTANT NOTICE

Please note that the following contains the opinions of the manager as of the date noted, and may not have been updated to reflect real time market developments. All opinions are subject to change without notice.

Stability Through Bonds In times of uncertainty, bonds can provide stability





Global uncertainty

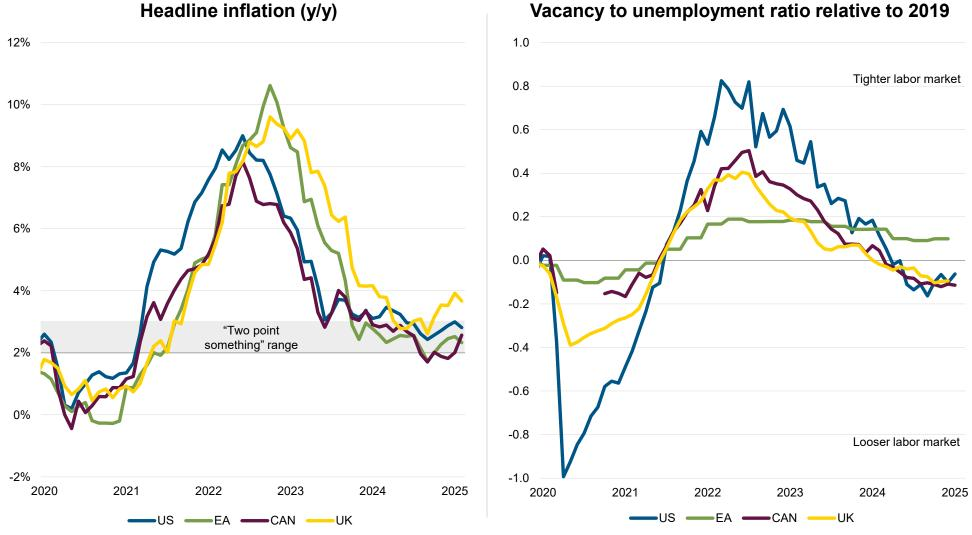


Threats to U.S. exceptionalism



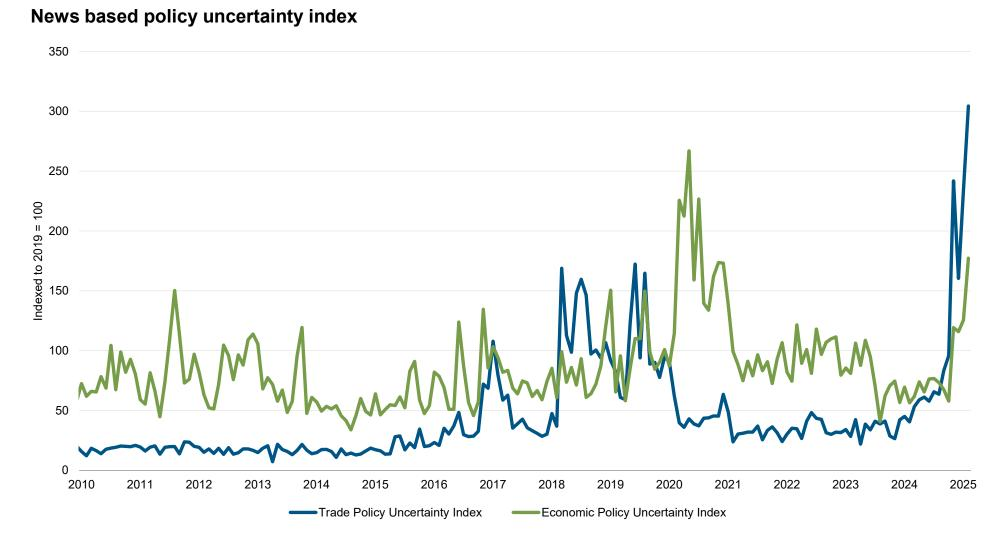
National interests take new precedence

Pandemic Disruptions Behind Us Inflation and labor markets have normalized since pandemic



As of March 2025. Source: PIMCO, BLS, BEA, ECB, Eurostat, ONS.

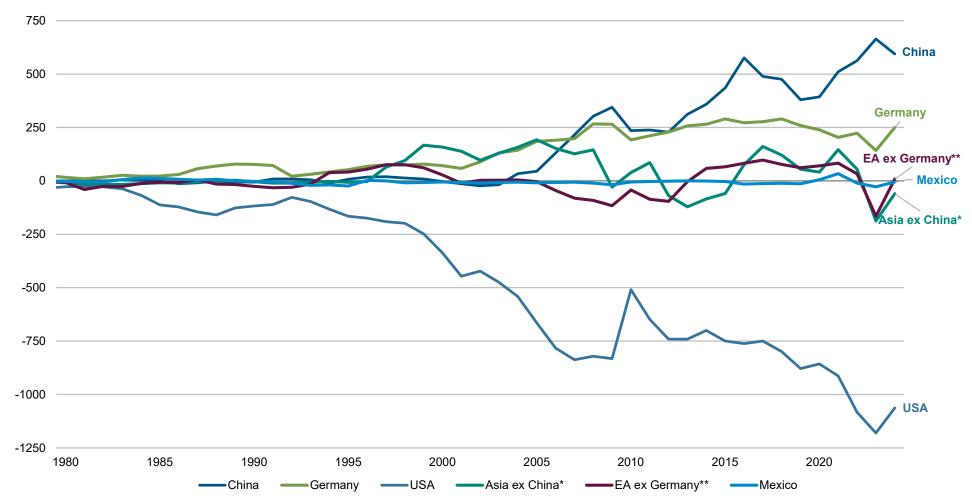
The New Disruption



As of March 2025. Source: Haver, PIMCO, Caldara, Dario, Matteo lacoviello, Patrick Molligo, Andrea Prestipino, and Andrea Raffo, "The Economic Effects of Trade Policy Uncertainty,"

TPU is constructed by staff in the International Finance Division of the Federal Reserve Board and measures media attention to news related to trade policy uncertainty. The index reflects automated text-search results of the electronic archives of 7 leading newspapers discussing trade policy uncertainty: Boston Globe, Chicago Tribune, Guardian, Los Angeles Times, New York Times, Wall Street Journal, and Washington Post (accessed through ProQuest Historical Newspapers and ProQuest Newsstream). The index is scaled so that 100 indicates that 1% of news articles contain references to TPU.

Global Trade U.S. administration aims to rebalance global trade

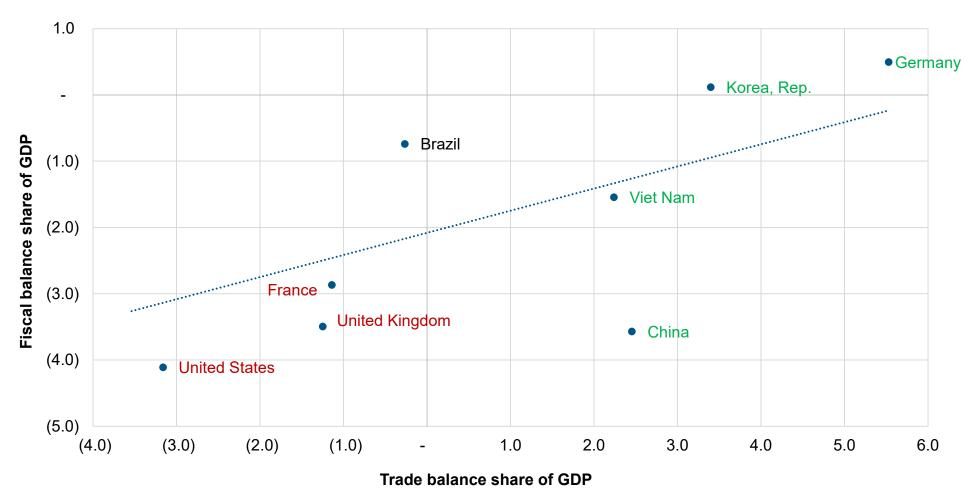


Net Trade by Country (BOP \$bls)

As of December 2024. Source: World Bank, Haver, PIMCO, CBO.

*Asia ex China includes Vietnam, Japan, India, Singapore and Korea. **EA ex Germany includes France, Netherlands, Spain, Italy, Poland.

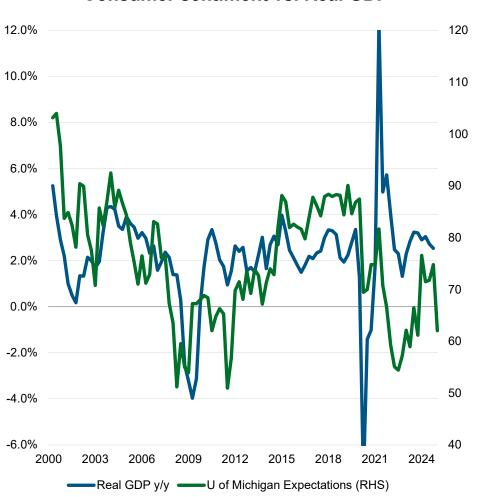
Difficult Structural Reforms Needed Changes require large fiscal policy adjustments



Trade balance vs fiscal balance (% of GDP)

As of December 2024. Source: World Bank, IMF, Haver, PIMCO. All figures in the plot represent annual averages over the 2012-2023 period.

The Fed's Balancing Act Focus on growth or inflation risks?



Consumer sentiment vs. Real GDP Short run inflation expectations (%)

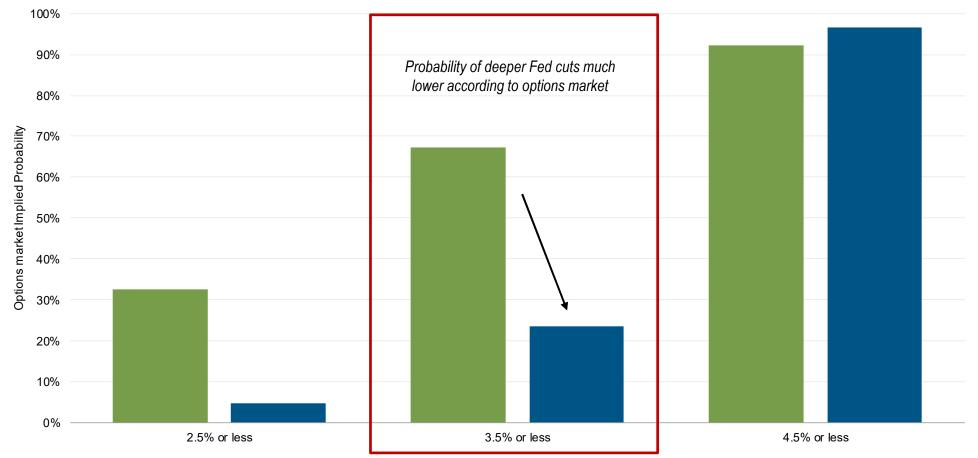


As of March 2025. Source: Haver, PIMCO. NY Fed measure based on reported forecasts of inflation.

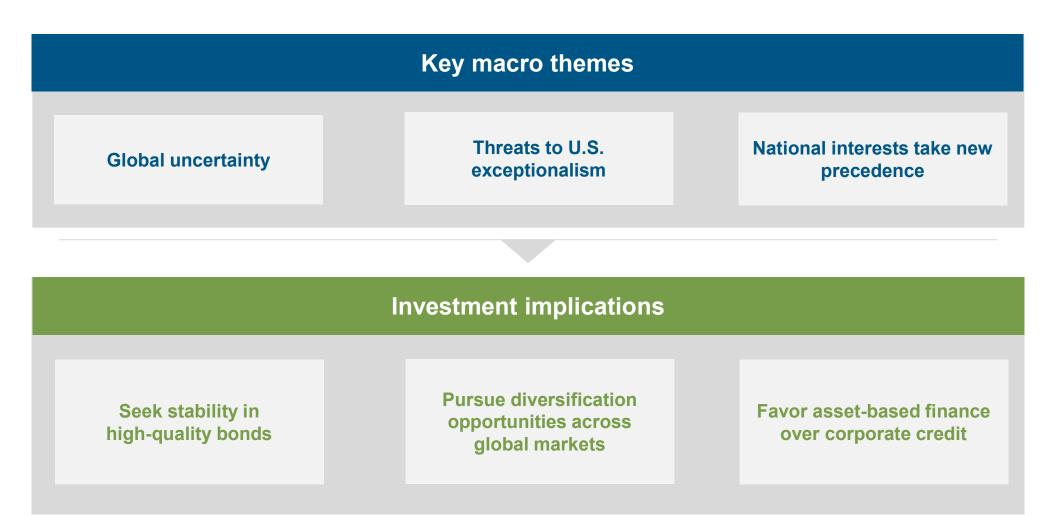
Changing Market Expectations for Fed Path Markets expectations now reflect a benign rate cutting cycle

Options market implied probability for overnight rate in 4Q'2025

As of day before September FOMC (17 September 2024) As of 31 of March 2025

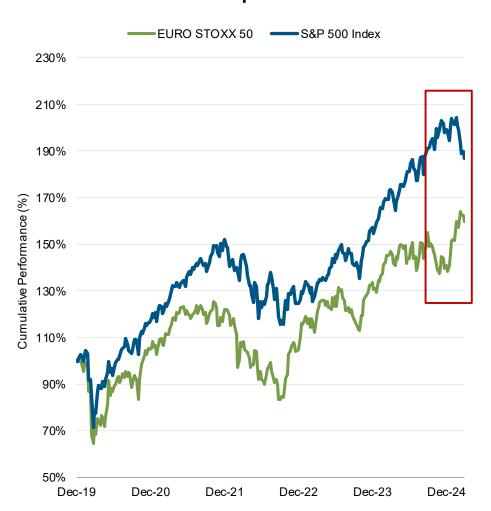


As of 31 March 2025. Source: PIMCO.

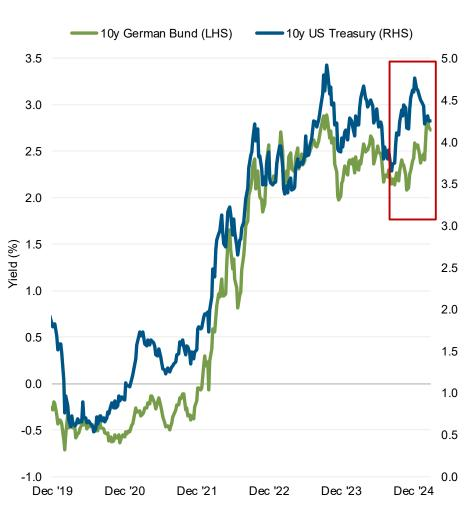


As of March 2025. Source: PIMCO. Refer to Appendix for additional investment strategy, outlook and risk information.

The End of U.S. Exceptionalism? Markets react to global uncertainty and changing outlooks



Equities



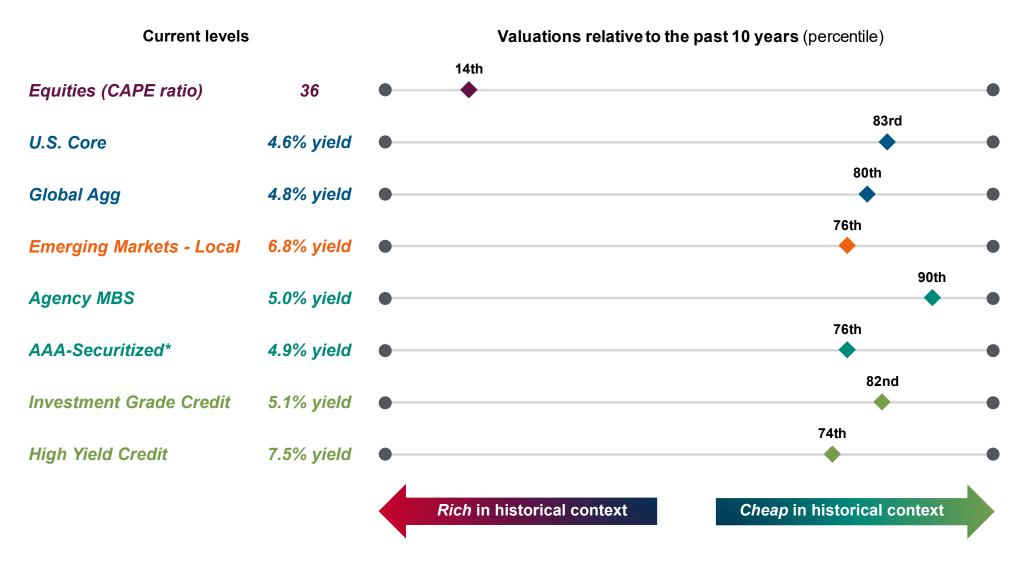
Bonds

As of 31 March 2025. Source: PIMCO, Bloomberg.

Past performance is not a guarantee or a reliable indicator of future results EURO STOXX 50 returns are shown in USD.

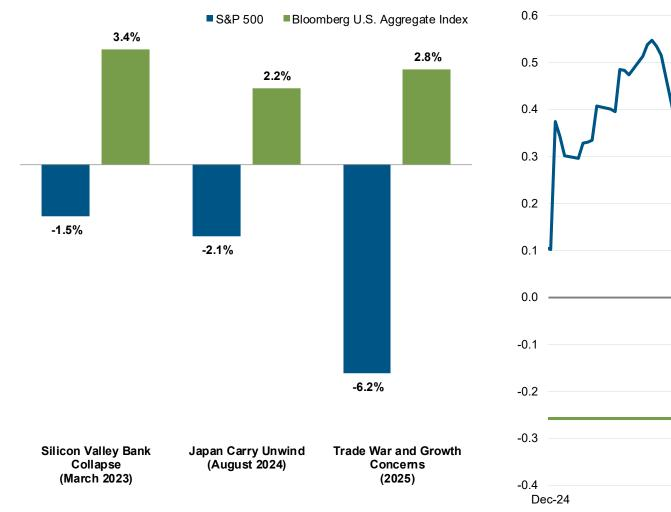
Refer to Appendix for additional outlook, valuation and risk information.

Keep It Simple Elevated yields and attractive valuations favor bonds



As of 31 March 2025. SOURCE: Bloomberg, PIMCO. Past performance is not a guarantee or a reliable indicator of future results. Percentiles are calculated for the previous 10 years.

Asset Class Proxies: Agency MBS: Bloomberg U.S. MBS Fixed (incept: 1/1/1976), U.S. Core: Bloomberg U.S. Aggregate (incept: 1/30/76), Global Agg: Bloomberg Global Aggregate USD Hedged (incept: 1/1/199), HY Credit: ICE BofA Developed Markets High Yield Constrained Index (incept: 12/31/97), EM: JPMorgan GBI-EM Global Diversified Composite Index (incept: 12/31/02), IG Credit: Bloomberg Global Aggregate Credit Index (incept: 09/01/00). The yield to worst is the yield resulting from the most adverse set of circumstances from the investor's point of view; the lowest of all possible yields. *AAA-Securitized YTW computed as average of AAA CLOs, CMBS, ABS from JPMorgan and Bloomberg, and Non-Agency RMBS AAA RPLs: Proxied by data from Bank of America Merrill Lynch. Non-Agency RMBS AAA RPLs average as of earliest available data, 1 July 2016. Refer to Appendix for additional index, OAS, outlook, valuation and risk information.



Equity-bond correlation turning negative

Jan-25

Feb-25

-S&P 500 and Bloomberg US Treasury Index Correlation -25-year Average

As of 31 March 2025. Source: Bloomberg, PIMCO.

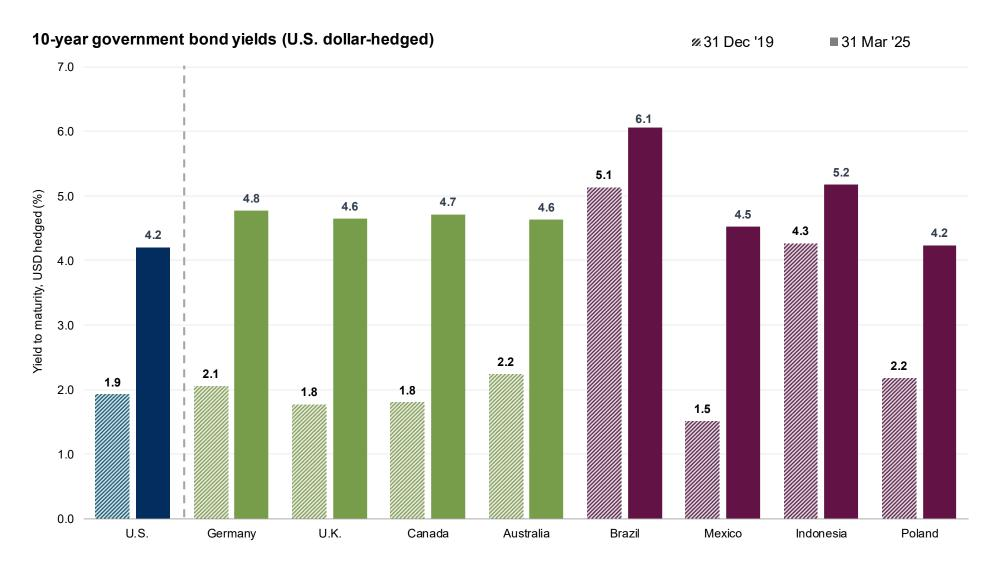
Recent periods of market stress

Correlations based on 40-day rolling daily return data using S&P 500 Index and the BBG US Treasury TR Index.

LHS: Dates included are as followed: Silicon Valley Bank Collapse (3/2/2023 - 3/17/2023), Japan Carry Unwind (7/29/2024 - 8/2/2024), Trade War & Growth Concerns (1/17/2025 - 3/31/2025)

Mar-25

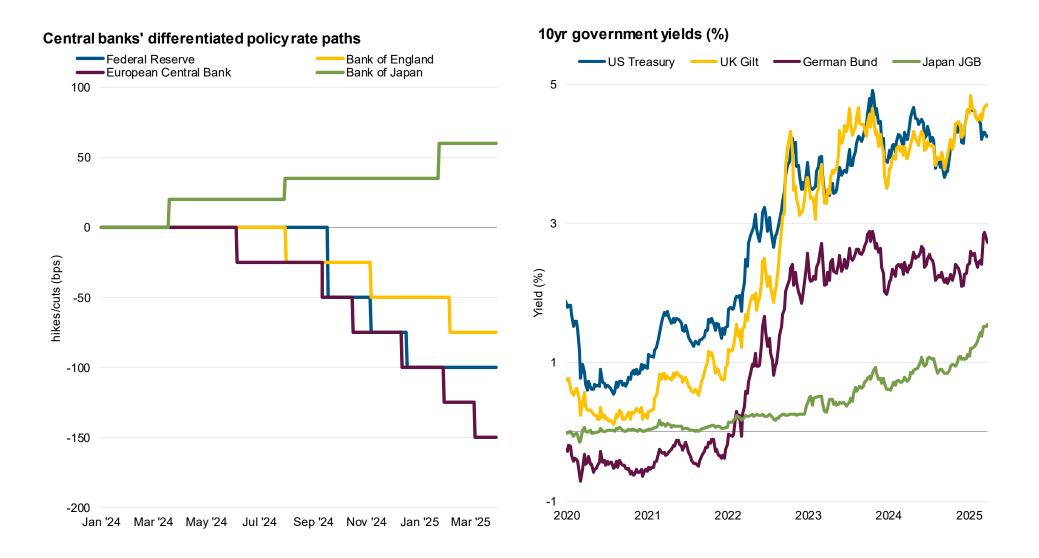
Higher Yields Global bond markets currently offer attractive and diverse opportunities



As of 31 March 2025. For illustrative purposes only. Source: Bloomberg, PIMCO. Yield to Maturity (YTM) is the estimated total return of a bond if held to maturity. YTM accounts for the present value of a bond's future coupon payments. The index proxies are the following: US: U.S. Generic 10Y Government Bond Index; Germany: German Generic 10Y Government Bond Index; U.K.: U.K. Generic 10Y Government Bond Index; Canadia: Canadian Generic 10Y Government Bond Index; Australia: Australian Generic 10Y Government Bond Index; Brazil: Brazilian Generic 10Y Government Bond Index; Mexico: Mexican Generic 10Y Government Bond Index; Indonesia: Indonesia: Indonesian Generic 10Y Government Bond Index; Poland: Polish Generic 10Y Government Bond Index.

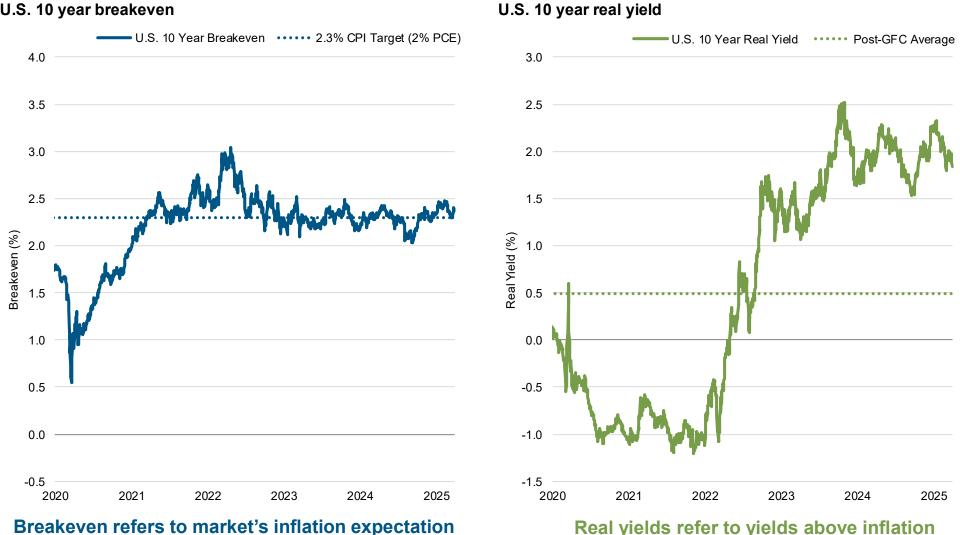
Refer to Appendix for additional index, outlook and risk information.

Desynchronized Cycles Diverging policies create rich opportunities for global relative value



As of 31 March 2025. Source: PIMCO, Bloomberg.

Inflation Protection TIPS set to shine given high real yields and attractive valuations



U.S. 10 year breakeven

Real yields refer to yields above inflation

As of 31 March 2025. Source: PIMCO, Bloomberg. TIPS: U.S. Treasury Inflation-Protected Securities

High Quality Yield Opportunities

Agency MBS positioned to benefit from improving market conditions

Agency mortgage-backed securities (MBS)

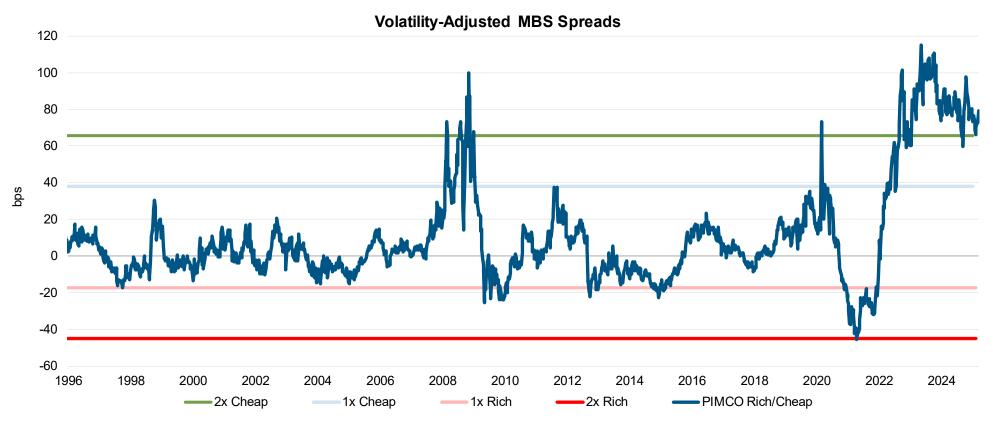




Fed's impact: positions rolling off their balance sheet



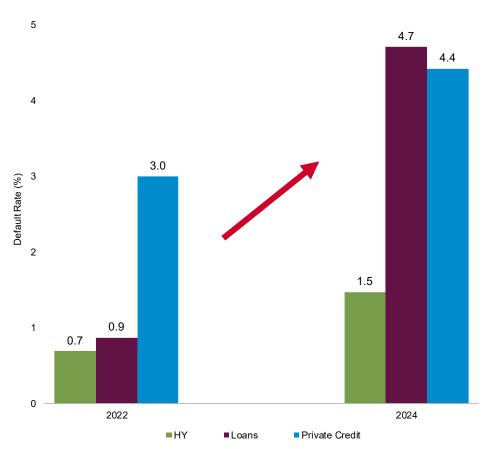
GSE privatization? Tail risks to spreads



As of 31 March 2025.SOURCE: PIMCO. For illustrative purposes only.

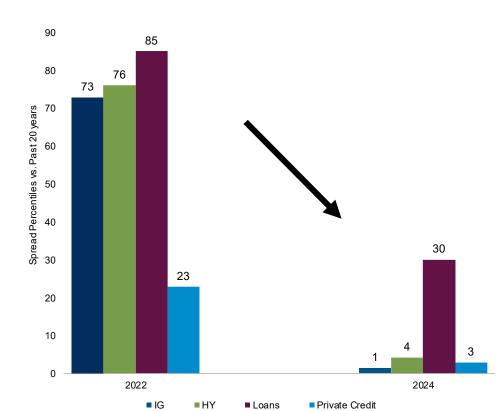
"Rich" and "Cheap" defined as 1 standard deviation from average OAS. "2x Rich" and "2x Cheap" defined as 2 standard deviations from average OAS. The terms "cheap" and "rich" as used herein generally refer to a security or asset class that is deemed to be substantially under- or overpriced compared to both its historical average as well as to the investment manager's future expectations. There is no guarantee of future results or that a security's valuation will ensure a profit or protect against a loss. Statements concerning financial market trends are based on current market conditions which will fluctuate. Refer to Appendix for additional outlook, valuation and risk information.

Importance of Credit Security Selection Despite stable fundamentals, credit valuations are stretched



Floating rate borrowers are seeing increased default activity...

...while tighter spreads levels suggest investors are not compensated appropriately for credit risk



As of 31 December 2024. Source: JPM, BofA, Barclays, Lincoln, S&P.

IG spreads represented by OAS of the BBG US Credit Index. HY spreads represented by OAS of the ICE US High Yield Index. Loan spreads represented by Spread Fwd to Maturity of the JPM Leveraged Loan Index. Private Credit spreads represented by the Lincoln Senior Debt Index.

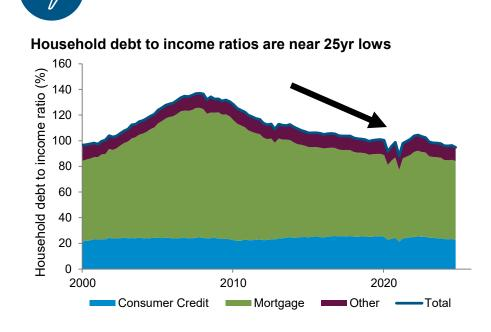
100

HY defaults represented by the JPM High Yield Index. Loan defaults represented by the S&P Leveraged Loan Default Rate. Private Credit defaults represented by the S&P Private Credit Default Rate. Refer to Appendix for additional credit quality and risk information.

Credit Investment Opportunities

Asset-Based Finance

Favor asset-based finance over corporate credit (public and private)

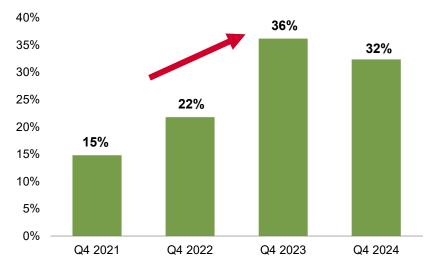


- Strong initial conditions on fundamentals, with high barriers to entry and secular tailwinds
- Offers meaningful diversification from both asset class and cashflow profile perspective
- Cash flows secured by tangible assets, meaningfully reducing downside in adverse economic scenarios



Corporate Lending





- Borrower performance deteriorating with declining coverage ratios and increasing PIK** activity
- · Credit spreads at historic tights despite rising default rate
- Elevated interest rates as well as tariff uncertainty create additional headwinds

*FCCR or Fixed Charge Coverage Ratio is a financial ratio that measures a company's ability to cover its fixed financial obligations, such as debt payments and lease expenses, with its earnings. ** PIK or Payment-in-Kind refers to a loan structure where interest payments are not made in cash but instead added to the principal balance, effectively deferring the interest payment until the loan matures. LHS Data: As of September 2024. Source: PIMCO, Goldman Sachs. RHS Data: As of December 2024. Source: PIMCO, Lincoln International. Refer to Appendix for additional investment strategy and risk information.

Conclusion: Bonds Can Be Utilized for Stability

Opportunities in high-quality bonds, global markets, and asset-based finance

Seek stability in high- quality bonds	Bonds are well-positioned to deliver value given high starting yields, low equity correlations, and current alpha-rich macro environment
Pursue diversification across global markets	Global opportunity set remains robust, with various strategies to insulate portfolios against high uncertainty
Favor asset-based finance over corporate credit	Sector is target-rich with attractive investments secured by tangible assets, for a narrower range of outcomes

Disclosures

Past performance is not a guarantee or a reliable indicator of future results.

CREDIT QUALITY

The credit quality of a particular security or group of securities does not ensure the stability or safety of an overall portfolio. The quality ratings of individual issues/issuers are provided to indicate the credit-worthiness of such issues/issuer and generally range from AAA, Aaa, or AAA (highest) to D, C, or D (lowest) for S&P, Moody's, and Fitch respectively.

FORECAST

Forecasts, estimates and certain information contained herein are based upon proprietary research and should not be considered as investment advice or a recommendation of any particular security, strategy or investment product. There is no guarantee that results will be achieved.

HYPOTHETICAL ILLUSTRATION

Hypothetical illustrations have many inherent limitations, some of which are described below. No representation is being made that any account will or is likely to achieve results similar to those shown. In fact there are frequently sharp differences between hypothetical results and actual results subsequently achieved by any particular trading program.

One of the limitations of hypothetical results is that they are generally prepared with the benefit of hindsight. In additional, hypothetical scenarios do not involve financial risk, and no hypothetical illustration can completely account for the impact of financial risk in actual trading. For example, the ability to withstand losses or to adhere to a particular trading program in spite of trading losses are material points which can also adversely affect actual trading results. There are numerous other factors related to the markets in general or to the implementation if any specific trading program which cannot be fully accounted for in the preparation of a hypothetical illustration and all of which can adversely affect actual results.

INDEX

It is not possible to invest directly in an unmanaged index.

INVESTMENT STRATEGY

There is no guarantee that these investment strategies will work under all market conditions or are appropriate for all investors and each investor should evaluate their ability to invest long-term, especially during periods of downturn in the market.

MORNINGSTAR CATEGORIES

INTERMEDIATE-TERM CORE-PLUS BOND

Intermediate-term core-plus bond portfolios invest primarily in investment-grade U.S. fixed-income issues including government, corporate, and securitized debt, but generally have greater flexibility than core offerings to hold non-core sectors such as corporate high yield, bank loan, emerging-markets debt, and non-U.S. currency exposures. Their durations (a measure of interest-rate sensitivity) typically range between 75% and 125% of the three-year average of the effective duration of the Morningstar Core Bond Index.

SHORT-TERM BOND

Short-term bond portfolios invest primarily in corporate and other investment-grade U.S. fixed-income issues and typically have durations of 1.0 to 3.5 years. These portfolios are attractive to fairly conservative investors, because they are less sensitive to interest rates than portfolios with longer durations. Morningstar calculates monthly breakpoints using the effective duration of the Morningstar Core Bond Index in determining duration assignment. Short-term is defined as 25% to 75% of the three-year average effective duration of the MCBI.

MULTISECTOR BOND

Multisector bond portfolios seek income by diversifying their assets among several fixed-income sectors, usually U.S. government obligations, U.S. corporate bonds, foreign bonds, and high-yield U.S. debt securities. These portfolios typically hold 35% to 65% of bond assets in securities that are not rated or are rated by a major agency such as Standard & Poor's or Moody's at the level of BB (considered speculative for taxable bonds) and below.

© 2025 Morningstar. All Rights Reserved. The information contained herein: (1) is proprietary to Morningstar and/or its content providers; (2) may not be copied or distributed; and (3) is not warranted to be accurate, complete or timely. Neither Morningstar nor its content providers are responsible for any damages or losses arising from any use of this information. Past performance is no guarantee of future results.

Disclosures

OUTLOOK

Statements concerning financial market trends or portfolio strategies are based on current market conditions, which will fluctuate. There is no guarantee that these investment strategies will work under all market conditions or are appropriate for all investors and each investor should evaluate their ability to invest for the long term, especially during periods of downturn in the market. Outlook and strategies are subject to change without notice.

RETURN ASSUMPTIONS

Return assumptions are for illustrative purposes only and are not a prediction or a projection of return. Return assumption is an estimate of what investments may earn on average over the long term. Actual returns may be higher or lower than those shown and may vary substantially over shorter time periods.

RISK

All investments contain risk and may lose value. Investing in the **bond market** is subject to risks, including market, interest rate, issuer, credit, inflation risk, and liquidity risk. The value of most bonds and bond strategies are impacted by changes in interest rates. Bonds and bond strategies with longer durations tend to be more sensitive and volatile than those with shorter durations; bond prices generally fall as interest rates rise, and low interest rate environments increase this risk. Reductions in bond counterparty capacity may contribute to decreased market liquidity and increased price volatility. Bond investments may be worth more or less than the original cost when redeemed. Income from **municipal bonds** for U.S. domiciled investors is exempt from federal income tax and may be subject to state and local taxes and at times the alternative minimum tax. **High yield, lower-rated securities** involve greater risk than higher-rated securities; portfolios that invest in them may be subject to greater levels of credit and liquidity risk than portfolios that do not. **Equities** may decline in value due to both real and perceived general market, economic and industry conditions. **Mortgage-and asset-backed securities** may be sensitive to changes in interest rates, subject to early repayment risk, and their value may fluctuate in response to the market's perception of issuer creditworthiness; while generally supported by some form of government or private guarantee, there is no assurance that private guarantors will meet their obligations. Investing in **foreign-denominated and/or-domiciled securities** may involve heightened risk due to currency fluctuations, and economic and political risks, which may be enhanced in **emerging markets**. The value of **real estate and portfolios that invest** in the state may fluctuate due to: losses from casualty or condemnation, changes in local and general economic conditions, supply and demand, interest rates, regulatory limitations on rents, zoning laws, and operating expens

VALUATION

The terms "cheap" and "rich" as used herein generally refer to a security or asset class that is deemed to be substantially under- or overpriced compared to both its historical average as well as to the investment manager's future expectations. There is no guarantee of future results or that a security's valuation will ensure a profit or protect against a loss.

Disclosures

This material contains the current opinions of the manager and such opinions are subject to change without notice. This material is distributed for informational purposes only and should not be considered as investment advice or a recommendation of any particular security, strategy or investment product. Information contained herein has been obtained from sources believed to be reliable, but not guaranteed.

PIMCO as a general matter provides services to gualified institutions, financial intermediaries and institutional investors. Individual investors should contact their own financial professional to determine the most appropriate investment options for their financial situation. This is not an offer to any person in any jurisdiction where unlawful or unauthorized. | Pacific Investment Management Company LLC, 650 Newport Center Drive. Newport Beach. CA 92660 is regulated by the United States Securities and Exchange Commission. | PIMCO Europe Ltd (Company No. 2604517, 11 Baker Street, London W1U 3AH, United Kingdom) is authorised and regulated by the Financial Conduct Authority (FCA) (12 Endeavour Square, London E20 1JN) in the UK. The services provided by PIMCO Europe Ltd are not available to retail investors, who should not rely on this communication but contact their financial adviser. Since PIMCO Europe Ltd services and products are provided exclusively to professional clients. the appropriateness of such is always affirmed. | PIMCO Europe GmbH (Company No. 192083, Seidlstr. 24-24a, 80335 Munich, Germany), PIMCO Europe GmbH Italian Branch (Company No. 10005170963, via Turati nn. 25/27 (angolo via Cavalieri n. 4), 20121 Milano, Italy), PIMCO Europe GmbH Irish Branch (Company No. 909462, 57B Harcourt Street Dublin D02 F721, Ireland), PIMCO Europe GmbH UK Branch (Company No. FC037712, 11 Baker Street, London W1U 3AH, UK), PIMCO Europe GmbH Spanish Branch (N.I.F. W2765338E, Paseo de la Castellana 43, Oficina 05-111, 28046 Madrid, Spain) and PIMCO Europe GmbH French Branch (Company No. 918745621 R.C.S. Paris, 50-52 Boulevard Haussmann, 75009 Paris, France) are authorised and reculated by the German Federal Financial Supervisory Authority (BaFin) (Marie- Curie-Str. 24-28. 60439 Frankfurt am Main) in Germany in accordance with Section 15 of the German Securities Institutions Act (WolG). The Italian Branch. Irish Branch. UK Branch. Spanish Branch and French Branch are additionally supervised by: (1) Italian Branch: the Commissione Nazionale per le Società e la Borsa (CONSOB) (Giovanni Battista Martini. 3 - 00198 Rome) in accordance with Article 27 of the Italian Consolidated Financial Act; (2) Irish Branch: the Central Bank of Ireland (New Wapping Street, North Wall Quay, Dublin 1 D01 F7X3) in accordance with Regulation 43 of the European Union (Markets in Financial Instruments) Regulations 2017, as amended; (3) UK Branch: the Financial Conduct Authority (FCA) (12 Endeavour Square, London E20 1JN); (4) Spanish Branch: the Comisión Nacional del Mercado de Valores (CNMV) (Edison, 4, 28006 Madrid) in accordance with obligations stipulated in articles 168 and 203 to 224, as well as obligations contained in Tile V. Section I of the Law on the Securities Market (LSM) and in articles 111, 114 and 117 of Royal Decree 217/2008, respectively and (5) French Branch: ACPR/Banque de France (4 Place de Budapest, CS 92459, 75436 Paris Cedex 09) in accordance with Art. 35 of Directive 2014/65/EU on markets in financial instruments and under the surveillance of ACPR and AMF. The services provided by PIMCO Europe GmbH are available only to professional clients as defined in Section 67 para. 2 German Securities Trading Act (WpHG). They are not available to individual investors, who should not rely on this communication. According to Art. 56 of Regulation (EU) 565/2017 an investment company is entitled to assume that professional clients possess the necessary knowledge and experience to understand the risks associated with the relevant investment services or transactions. Since PIMCO Europe GMBH services and products are provided exclusively to professional clients, the appropriateness of such is always affirmed. | PIMCO (Schweiz) GmbH (registered in Switzerland, Company No. CH-020.4.038.582-2, Brandschenkestrasse 41 Zurich 8002, Switzerland). According to the Swiss Collective Investment Schemes Act of 23 June 2006 ("CISA"), an investment company is entitled to assume that professional clients possess the necessary knowledge and experience to understand the risks associated with the relevant investment services or transactions. Since PIMCO (Schweiz) GmbH services and products are provided exclusively to professional clients, the appropriateness of such is always affirmed. The services provided by PIMCO (Schweiz) GmbH are not available to retail investors, who should not rely on this communication but contact their financial adviser. | PIMCO Asia Pte Ltd (8 Marina View, #30-01, Asia Square Tower 1, Singapore 018960, Registration No. 199804652K) is reculated by the Monetary Authority of Singapore as a holder of a capital markets services licence and an exempt financial adviser. The asset management services and investment products are not available to persons where provision of such services and products is unauthorised. | PIMCO Asia Limited (Suite 2201, 22nd Floor, Two International Finance Centre, No. 8 Finance Street, Central, Hong Kong) is licensed by the Securities and Futures Commission for Types 1, 4 and 9 regulated activities under the Securities and Futures Ordinance, PIMCO Asia Limited is registered as a cross-border discretionary investment manager with the Financial Supervisory Commission of Korea (Registration No. 08-02-307). The asset management services and investment products are not available to persons where provision of such services and products is unauthorised. | PIMCO Investment Management (Shanghai) Limited. Office address: Suite 7204. Shanghai Tower. 479 Luijazui Ring Road. Pudong. Shanghai 200120. China (Unified social credit code: 91310115MA1K41MU72) is registered with Asset Management Association of China as Private Fund Manager (Registration No. P1071502, Type: Other). | PIMCO Australia Ptv Ltd ABN 54 084 280 508. AFSL 246862. This publication has been prepared without taking into account the objectives, financial situation or needs of investors. Before making an investment decision, investors should obtain professional advice and consider whether the information contained herein is appropriate having regard to their objectives, financial situation and needs. To the extent it involves Pacific Investment Management Co LLC (PIMCO LLC) providing financial services to wholesale clients. PIMCO LLC is exempt from the requirement to hold an Australian financial services licence in respect of financial services provided to wholesale clients in Australian PIMCO LLC is regulated by the Securities and Exchange Commission under US laws, which differ from Australian laws, I PIMCO Japan Ltd. Financial Instruments Business Registration Number is Director of Kanto Local Finance Bureau (Financial Instruments Firm) No. 382. PIMCO Japan Ltd is a member of Japan Investment Advisers Association. The Investment Trusts Association. Japan and Type II Financial Instruments Firms Association. All investments contain risk. There is no guarantee that the principal amount of the investment will be preserved, or that a certain return will be realized: the investment could suffer a loss. All profits and losses incur to the investment strategy, the status of investment performance. period of management and outstanding balance of assets and thus such fees and expenses cannot be set forth herein. | PIMCO Taiwan Limited is an independently operated and managed company. The reference number of business license of the company approved by the competent authority is (112) Jin Guan Tou Gu Xin Zi No. 015. The registered address of the company is 40F. No.68. Sec. 5. Zhonoxiao East Rd., Xinvi District, Taipei City 110. Taiwan (R.O.C.), and the telephone number is +886 2 8729-5500. | PIMCO Canada Corp. (199 Bay Street. Suite 2050. Commerce Court Station. P.O. Box 363. Toronto. ON. M5L 1G2) services and products may only be available in certain provinces or territories of Canada and only through dealers authorized for that purpose. I Note to Readers in Colombia: This document is provided through the representative office of Pacific Investment Management Company LLC located at Carrera 7 No. 71-52 TB Piso 9. Bogota D.C. (Promoción v oferta de los negocios y servicios del mercado de valores por parte de Pacific Investment Management Company II C representada en Colombia) Note to Readers in Brazil: PIMCO Latin America Administradora de Carteiras Lida Av Brg Faria Lima 3477 Itaim Bibi São Paulo - SP 04538-132 Brazil. Note to Readers in Argentina: This document may be provided through the representative office of PIMCO Global Advisors LLC AVENIDA CORRIENTES. 299. Buenos Aires. Argentina: This document may be provided through the representative office of PIMCO Global Advisors LLC AVENIDA CORRIENTES. 299. Buenos Aires. Argentina: This document may be provided through the representative office of PIMCO Global Advisors LLC AVENIDA CORRIENTES. 299. Buenos Aires. Argentina: This document may be provided through the representative office of PIMCO Global Advisors LLC AVENIDA CORRIENTES. 299. Buenos Aires. Argentina: This document may be provided through the representative office of PIMCO Global Advisors LLC AVENIDA CORRIENTES. 299. Buenos Aires. Argentina: This document may be provided through the representative office of PIMCO Global Advisors LLC AVENIDA CORRIENTES. 299. Buenos Aires. Argentina: This document may be provided through the representative office of PIMCO Global Advisors LLC AVENIDA CORRIENTES. 299. Buenos Aires. Argentina: This document may be provided through the representative office of PIMCO Global Advisors LLC AVENIDA CORRIENTES. 299. Buenos Aires. Argentina: This document may be provided through the representative office of PIMCO Global Advisors LLC AVENIDA CORRIENTES. 299. Buenos Aires. Argentina: This document may be provided through the representative office of PIMCO Global Advisors LLC AVENIDA CORRENTES. 299. Buenos Aires. Argentina: This document may be provided through the representative office of PIMCO Global Advisors LLC AVENIDA CORRENTES. 299. Buenos Aires. Argentina: This document may be provided through the representative office of PIMCO Global Advisors LLC AVENIDA CORRENTES. 299. Buenos Aires. Argentina: This document may be provided through the representative office of PIMCO Global Advisors LLC AVENIDA CORRENTES. 299. Buenos Aires. 299. B be reproduced in any form, or referred to in any other publication, without express written permission. PIMCO is a trademark of Allianz Asset Management of America LLC in the United States and throughout the world. ©2025. PIMCO. CMR2025-0327-4358269